

PRODUCT FEATURES

- Capacitive foldable glass operating panel
- Keyboard with completely sealed glass surface
- Protection level IP65 (frontside)
- Key lock for disabling the keyboard during cleaning
- Washable and disinfectable ensures high hygienic standard

SPECIFICATION

Number of Keys: Mounting type: Front plate material: Glass thickness: Technology: Protection level: Interfaces:

USB compatibility: compliant with Futher ports: Ground cable Operating temperature: 0 °C to 60 °C

86 Panel, foldable, wall mounting Hardened glass 3 mm Capacitive keys IP65 (frontside) 1 x USB for keyboard 1 x USB for USB socket compliant with USB 2.0 Ground cable 0 °C to 60 °C

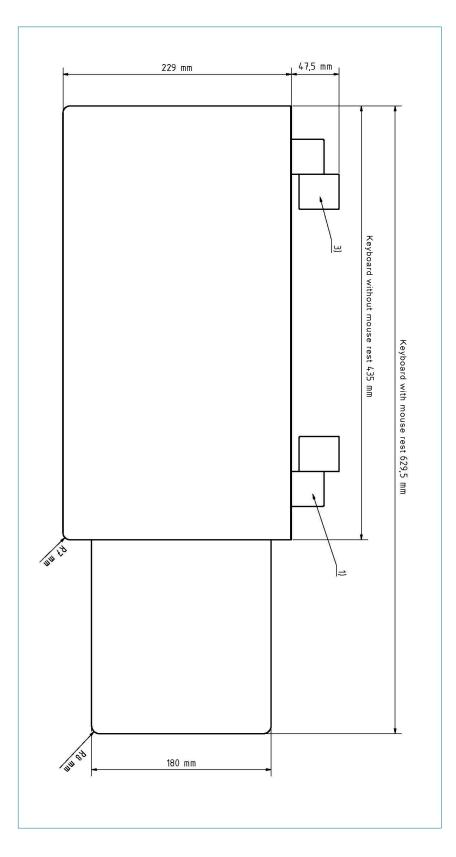
- Compact key layout with integrated touchpad
- Beep volume and sensitivity are adjustable individually
- Various customisation options e.g. colours, layout, printing
- USB socket for mouse or peripherals
- EMC according to EN 60601-1-2 Edition 4

Storage temperature: Dimensions: Weight: Operating systems: Certifications: -20 °C to 65 °C 435 / 629.5 x 229 x 34 mm 3.5 kg Windows[®], MacOSX[®], Linux[®] * CE, FCC, RohS, REACH

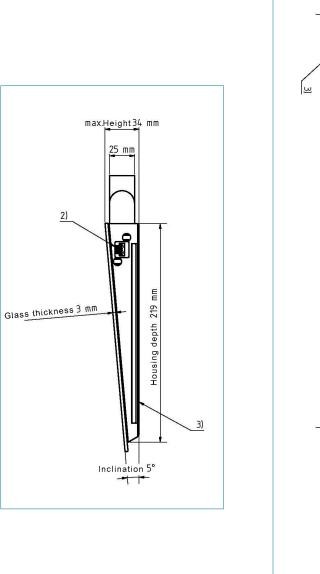
TOUCHPAD SPECIFICATION

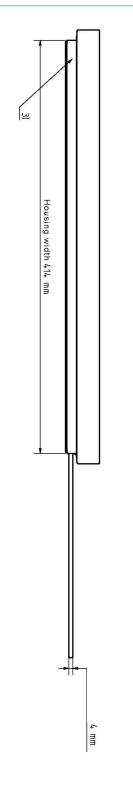
Touchp. technololgy:CapacitiveDimensions:60 x 42 mm

TECHNICAL DRAWINGS (in mm):




TECHNICAL DRAWINGS (in mm):





Indusense Touch Panel

KEY FUNCTIONS



Keylock - Keylock - Sensitivity setting: 4 levels - Volume setting: 5 levels - LED-row to indicate keylock and sensitivity and volume settings

The sensitivity can be set as follows (ascending):

Level 1	0	\bigcirc	\bigcirc	•	•	\bigcirc	\bigcirc	\bigcirc	
Level 2	0	\bigcirc	٠	•	٠	٠	\bigcirc	\bigcirc	
Level 3	0	٠	٠		•	•	٠	$^{\circ}$	
Level 4								•	

The volume can be set as follows (ascending):

Level 1	٠	0	0	0	0	0	0	\bigcirc
Level 2	٠	•	\bigcirc	\bigcirc	\bigcirc	\bigcirc	\bigcirc	\bigcirc
Level 3	٠	•	٠	٠	\bigcirc	$^{\circ}$	$^{\circ}$	\bigcirc
Level 4	٠	•	•	•	•	•	\bigcirc	\bigcirc
Level 5	٠			•	•			

KEYLOCK-FUNCTION

Press the 🎰 key for approx. 2 seconds. This will cause the status display to flash; when it is permanently green, the keys are locked. To unlock the system, press the 🎰 key for 2 seconds again and wait until the status LED goes off. The keys are then ready for use again.

CLEANING

You can clean the glass surface with normal cleaning and disinfecting agents. The chemical resistance of the glass surface may vary depending on the concentration of the solution and the particular environmental conditions. We therefore recommend that you carefully check your cleaning and disinfecting agents to see how they affect glass surfaces.

IMPORTANT USER INFORMATION

! Wait at least 5 seconds so that the unit can be calibrated after it has been connected to a computer.